Acoustic stimulus influences ovipositioning in Drosophila melanogaster

Alexa DECKER, Brianna D'ELIA, Alexandra KUHL, Sydney ROSEN, Amanda DISNEY, Caroline DIAL, Maria LINIETSKY, Jonas TAYLOR-LILQUIST, Birgitta TAYLOR-LILQUIST, Erin KIM, Julian Paul KEENAN Department of Biology and Molecular Biology, Cognitive Neuroimaging Laboratory, Montclair State University, USA

Abstract

Evidence indicates that *Drosophila melanogaster* Meigen (Diptera Drosophilidae) utilize numerous environmental factors to assess the available resources while simultaneously evaluating protection for their offspring in determining ovipositioning. While a number of physical stimuli have been examined, auditory stimuli has not. If *D. melanogaster* incorporate sound into their determining schema, it is unknown if such a tone would be perceived as beneficial or threatening. In order to assess their tone preference and to confirm previous findings, 120 female *D. melanogaster* were tested. Their ovipositioning preferences were measured by counting the amount of eggs laid in areas categorized as On, Near, and Off relative to tone location. A 250 Hz tone was presented either to one side of a forced choice chamber, presented on both sides, or there was no tone. Also within the study, substrates (sucrose, caffeine, and none) were varied. It was found that *D. melanogaster* laid significantly more eggs under the tone (p < 0.001) compared to controls. When given the option to lay their eggs under tone or on sucrose (a previously determined preference), they chose tone at a significant higher rate compared to sucrose (p < 0.001). This study demonstrates that female *D. melanogaster* may positively associate 250 Hz tone. The evolutionary implications of such behavior are investigated.

Key words: Drosophila melanogaster, ovipositioning, sucrose, caffeine, acoustic stimulus.

Introduction

Drosophila melanogaster Meigen (Diptera Drosophilidae) has surprisingly complex cognitive capabilities. They encode, store, and recall information at rates that are comparable to some vertebrates (Kasuya et al., 2009; Bellen et al., 2010; Ofstad et al., 2011; Aso et al., 2014). Research indicates their cognition enables a weighing of the costs and benefits associated with the surrounding possibilities (e.g., environmental cues) to decide the best course of action (Hammond and O'Shea, 2007; Card and Dickinson, 2008; Dickson, 2008; Maimon et al., 2008; Herberholz and Marquart, 2012). One of the most intricate and interesting behaviors they exhibit is oviposition discretion (Yang et al., 2008; Miller et al., 2011; Schwartz et al., 2012). Though various factors attributing to their discretion have been examined (Dahanukar et al., 2001; Scott et al., 2001; Chyb et al., 2003; Amrein and Thorne, 2005; Satralkar et al., 2007; Slone et al., 2007; Yang et al., 2008; Joseph et al., 2009; Sarin and Dukas, 2009; Battesti et al., 2012; Kannan et al., 2012; Lefèvre et al., 2012; Schwartz et al., 2012; Dweck et al., 2013; Abed-Vieillard et al., 2014; Zhu et al., 2014; Wu et al., 2015), auditory cues have not been explored.

D. melanogaster have a well-defined auditory pathway (Boekhoff-Falk, 2005; Eberl and Boekhoff-Falk, 2007; Hammond and O'Shea, 2007; Maimon *et al.*, 2008; Card and Dickinson, 2008; Dickson, 2008; Herberholz and Marquart, 2012; Morley *et al.*, 2012; Kamikouchi, 2013). Their auditory system consists of a Johnston's hearing organ and antennal receptors. The antennal receptors can sense near-field sound, gravity, and wind (Boekhoff-Falk, 2005; Eberl and Boekhoff-Falk, 2007). It is assumed such mechanisms evolved because the female *D. melanogaster* needed to be capa-

ble of hearing the courting male to determine his species and sense his direction and positioning (Murthy, 2010). Their mating ritual involves several components (e.g., Villella and Hall, 2008). The male D. melanogaster utilizes olfactory cues, initiates a courtship dance, vibrates his wings creating a sound similar to a sine tone and a pulse sound, and positions himself for copulation if the mate accepts (Ewing, 1964; Villella and Hall, 2008; Shirangi et al., 2013). The pulse sound has been found to increase female receptivity and it has a higher level of intensity than the sine tone (von Schilcher, 1976). Typically, D. melanogaster perceive sound between the ranges of 100 Hz to 300 Hz (Dickson, 2008). Though auditory signals are known to affect mating behaviors it is unknown whether they are incorporated into egg laying decisions.

D. melanogaster have a specific procedure for egg laying. They will search a given local area, probe the environment with their proboscis and ovipositor to evaluate the virility of a site, and then either accept or reject the medium (Yang et al., 2008). The search time varies from a few seconds to a few minutes (Yang et al., 2008). D. melanogaster reject sites by withholding their egg and continuing their search behavior (Richmond and Gerking, 1979; Takamura and Fuyama, 1980; Allemand and Boulétreau-Merle, 1989; Eisses, 1997; van Delden and Kamping, 1990; Spradling, 1993; Yang et al., 2008). Acceptance entails a bending at the abdomen into the substrate, followed by forward and backward motions for approximately 6 seconds (Yang et al., 2008). After the egg is deposited, they typically clean themselves and rest. It is assumed that egg laying is a costly decision. While D. melanogaster can lay thousands of eggs within their lifetime, they can only lay one egg at every oviposition, thus utilizing energy and time more efficiently is essential (Yang et al., 2008).

D. melanogaster dorsal paired medial neurons appear to either enhance or inhibit egg-laying preference (Azanchi *et al.*, 2013; Wu *et al.*, 2015). The behavior seems to be moderated by a neuropeptide and a distinct subset of dopaminergic neurons (AMN) (Azanchi *et al.*, 2013; Wu *et al.*, 2015). A group of insulin-like peptide 7 producing neurons communicate when to release the egg (Yang *et al.*, 2008).

Typically, D. melanogaster prefer to lay eggs directly on sucrose as opposed to bitter or salty mediums (Dahanukar et al., 2001; Scott et al., 2001; Chyb et al., 2003; Amrein and Thorne, 2005; Slone et al., 2007; Schwartz et al., 2012). However, most D. genotypes will lay their eggs close to, but not directly on sucrose if the area is unusually small (Yang et al., 2008; Miller et al., 2011). This preference may be due to microbial decomposition avoidance, predator avoidance, and/or dietary balance for emerging larva (Yang et al., 2008; Miller et al., 2011). Typically, D. melanogaster lay eggs in rotting fruit (Lutz, 1914; Evans, 1916; Jaenike, 1983; Miller et al., 2011). Miller and colleagues (2011) observed D. melanogaster laying eggs in the stem cavity of a fruit, instead of directly on the food source, after it began decomposing, consistent with Yang and colleagues (2008) laboratory findings. However, if the perceived foraging costs are high, then the D. melanogaster will reject any other site besides sucrose to avoid potential starvation (Yang et al., 2008).

Site selection based on substrate is moderated by past experience (Miller *et al.*, 2011; Abed-Vieillard *et al.*, 2014). When faced with food mixed with menthol and food media, *D. melanogaster* will lay eggs on both substances. However, when *D. melanogaster* are only exposed to food mixed with menthol, they avidly avoid ovipositioning on this substance. If *D. melanogaster* are given a choice in consuming food media and food media with menthol then there is a decreased aversion to menthol, even attraction in some flies (Abed-Vieillard *et al.*, 2014). This behavior may be brought about in order to ensure future generations retain optimal adaptation capacity (Abed-Vieillard *et al.*, 2014).

Although substrate type and quantity largely influence female D. melanogaster decisions, they do not provide enough information about the potential well-being of their offspring (Yang et al., 2008; Sarin and Dukas, 2009; Battesti et al., 2012; Kannan et al., 2012; Lefèvre et al., 2012; Schwartz et al., 2012; Zhu et al., 2014; Wu et al., 2015). Edges (Schwartz et al., 2012), temperature (Kannan et al., 2012), light (Satralkar et al., 2007; Zhu et al., 2014), social cues (Sarin and Dukas, 2009; Battesti et al., 2012), and presence of a threat (Miller et al., 2011; Lefèvre et al., 2012; Kacsoh et al., 2013) are factors that females appear to employ. Edges may provide some protective element against wind and/or predators (Schwartz et al., 2012). Mid-range temperatures can protect eggs from the deleterious effects of extreme temperatures on the physiology, ecology, and fitness of Drosophila (Kannan et al., 2012). Light may serve as an indirect cue for temperature (Satralkar et al., 2007). D. melanogaster avoid several predatory threats by avoiding ovipositing near wasps, potential bacteria sites, and microorganisms (Miller et al., 2011; Lefèvre et al.,

2012; Kacsoh et al., 2013).

There are two possible outcomes if D. melanogaster discriminate their egg laying site utilizing auditory signals: either they find the tone advantageous or dangerous. Tone could resemble several representations including the presence of another D. melanogaster. If the tone is perceived as another female in the area, then they may find it advantageous. Typically, the social cues of other females are transmitted via olfactory signal (Wertheim et al., 2002; Lefèvre et al., 2012). Since females typically share resources (Chen et al., 2002), and younger D. melanogaster use more experienced female Drosophila choices as guidance (Lefèvre et al., 2012; Wu et al., 2015), they may move towards the tone in hopes of receiving further cues. D. melanogaster lay eggs where they believe other eggs have been laid due to larva's ability to enrich an area with their gut bacteria (Venu et al., 2014). In general, the other's presence may indicate resource availability. If D. melanogaster avoid tone, then they may perceive the auditory signal as a threat possibly originating from a male or another insect; to avoid resource competition and potential parasites they withhold their egg (Wertheim et al., 2002).

The purpose of the current study was twofold. First we wished to further test the notion that oviposition serves as an indicator of evolved preferences in D. melanogaster. We expected to replicate the hypotheses that sucrose is a positive substrate and caffeine is a negative substrate when foraging costs are high. Secondly, we wanted to determine how sound factors into their preferences. We believed that if sound is utilized as a deciding factor it could be either perceived as positive or negative. We have previously employed similar methods (i.e, paring tone and substrate) with some success (D'Elia et al., 2015). We employed a tone that was somewhat ambiguous (250 Hz) as it is not a typical mating/courtship song though it has elements that could potentially be associated positively (i.e., it is on the upper range of the pulse-song frequency; Morely et al., 2018). It is worth noting that this study is not designed to discern between vibrational and auditory perception though it is safe to assume that both modes are at work in this examination (Fabre et al., 2012; Mazzoni et al., 2013).

Materials and methods

Subjects

There were 120 female *D. melanogaster*, Carolina Biological, standard stock collected and randomly assigned to 12 conditions (see below). There were 10 females per condition. *D. melanogaster* who produced less than five eggs during the 48 hour egg laying session were replaced.

Husbandry

D. melanogaster were kept in standard 95 mm (height) by 25 mm (diameter) vials. The vials were prepared utilizing dehydrated starch with 13 ml of ionized H_2O (D'Elia *et al.*, 2015). Twenty yeast pellets were added to the top of the mixture along with plastic netting. Vials were kept in an incubator which had an aver-

age temperature of 27 °C and a twelve hour light/dark cycle was employed.

In order to control for age, adults were eradicated from the vials. Only larva and pupa remained. The emerging adults were separated by sex every 24 hours insuring the youth and sexual vitality of the subjects.

Procedure

There were two independent variables, one with 3 levels (Petri Dish Substrate: Agar on both sides; Agar on one side/Sucrose on the other side; and Agar on one side/Caffeine on the other side) and one with 4 levels (Tone: Tone was played on both sides; Tone was not played; Tone was played above the substrate; Tone was played opposite to the substrate). This made for a total of 12 conditions (e.g., one condition had a Petri dish with caffeine and agar with a tone played above the substrate). The dependent variable was egg laying preference which was determined via egg count and location. Eggs were categorized into On, Off, and Near zones relative to tone location. If the tone was playing over the area, the eggs were laid this was considered On, if the eggs were laid in the opposite chamber, this was considered Off, and if the eggs were laid in the same chamber but outside of the On zone, it was considered Near. The substrate was sucrose, caffeine, or agar in the On zone (depending on the condition; see below and figure 1).

Tones were created using Wavtones software (wavtones.com) at 250 Hz, 5 seconds repeating sine function (44.1 kHz sampling) recorded at -6db on PC based hardware running Sonar (www.cakewalk.com). Prior to the experiment, tones were measured for db (86db at 1 cm) and recorded (Shure 57/58 microphones at 1 cm: www.shure.com) and reanalyzed through Sonar conversion to Matlab to confirm Sine function (www.mathworks.com).

Female *D. melanogaster* were placed in a freezer for four minutes to immobilize them. While immobilized they were separated and placed in the middle of the forced choice chambers. *D. melanogaster* were free to explore the forced choice chamber for a period of 48 hours to provide them with enough time to lay a substantial amount of eggs regardless of fertilization (*Drosophila* will lay unfertilized eggs). Preference was measured via egg count after the 48 hour period.

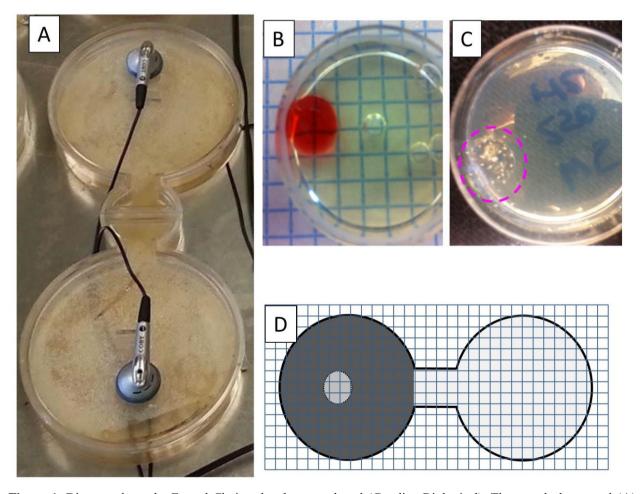


Figure 1. Diagramed are the Forced Choice chambers employed (Carolina Biological). The actual plates used (A) had speakers affixed in all condition even when tones were not always presented. To demonstrate the spread and location of the substrate (in this case caffeine) dye was employed (B) in a separate series of dishes to confirm the near zone. In actual trials no dye was employed. Actual eggs laid (C) and the overall cartooned representation (D) of the experiment are displayed.

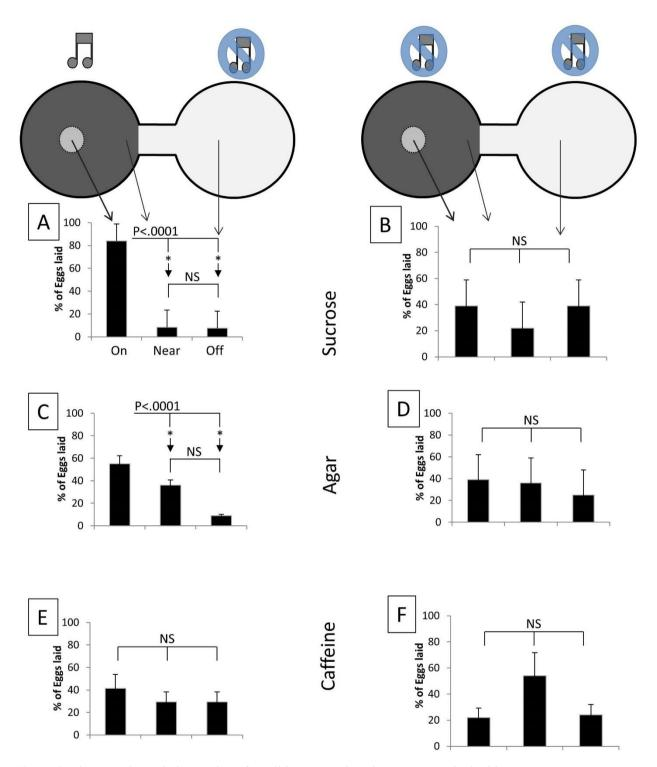


Figure 2. The most dramatic interaction of conditions was when the tone was paired with sucrose. *D. melanogaster* laid significantly more eggs in the On position with this pairing (p < 0.0001) compared to the other conditions (**A**). With Agar only, tone also had a significant resulting in more eggs laid under the tone (**C**). In all other conditions (**B**, **D**, **E**, **F**), there were no differences. Not shown are conditions with tones played to both chambers or tones played to the opposite chamber.

Assay

Tone was played through standard mounted earbuds (www.cobyusa.com) placed over the substrates. A hole was drilled into the top of the Petri dish and the speaker was adhered over the hole. Speakers were on both sides of the forced choice chambers (www.carolinabiological.com) regardless of condition. The forced choice chambers were larger than the Petri dishes used in Yang *et al.* (2008) study. The forced choice chambers employed were essentially two Petri dishes with a connecting smaller circle in the center. The agar substrate was directly under the speakers and

consisted of sucrose, caffeine, or agar. Light was consistently on as eggs are laid predominately during the day hours. The area was kept at 30 °C.

Statistical analyses

All statistical analysis was performed on PC based computers. Data were first entered into MS excel and exported to SPSS. Chi-square tests were performed within SPSS and all reported descriptive measures and variances were also calculated through SPSS. The results are presented as mean \pm standard deviation.

Results

We first confirmed that *D. melanogaster* prefer laying eggs in sucrose and avoid caffeine. In order to assess this we first looked at caffeine without tone present or with tone on the opposite side of the substrate during egg laying and the same for sucrose. It was found that caffeine is a highly avoided substance. *D. melanogaster* laid an average of 15 eggs (s = 1.7 eggs) on caffeine which was 32 percent of their eggs when they had a choice. Whereas they laid an average of 54 ± 6.5 eggs on sucrose and which was 47 percent of their eggs. Indeed these patterns persisted; *D. melanogaster* on average laid the least amount when caffeine was present at 133 ± 5.4 eggs on average, and 98 ± 2.7 eggs on average for agar.

We then wanted to see if tone had an effect on egg laying. Since D. melanogaster laid the expected average on agar, the percentage of eggs for agar was used as the expected value for the Chi square. D. melanogaster tone preference was evident when the agar 250 Hz condition was examined. D. melanogaster laid significantly more eggs under the tone (test χ^2 120,2: $\chi^2 = 37$, p < 0.001). We found that eggs were laid significantly more on sucrose under the tone as opposed to the Near or Off zone (test χ^2 120,2: χ^2 = 87.8, p < 0.001; figure 2). They also laid eggs more often on the caffeine side despite the negative effects when tone was present, however not at a significant rate (test χ^2 120,2: $\chi^2 = 4.14$, p = 0.1262). D. melanogaster laid eggs the most during the tone same side sucrose condition in comparison to the agar and caffeine conditions (test χ^2 120,2: $\chi^2 = 98.5$, p < 0.001). As expected, D. melanogaster avoided caffeine laving the least amount of eggs when present, however, they laid their eggs under tone despite caffeine's presence on the opposite side (test χ^2 120,2: $\chi^2 = 27.6$, p < 0.001). More surprisingly eggs were laid significantly more underneath the tone when sucrose was on the opposite side (test χ^2 120,2: χ^2 = 42.4, p < 0.001). The combination of these results demonstrate that

The combination of these results demonstrate that *D. melanogaster* may prefer to lay their eggs under tone. There were overall more eggs laid in the 250/250 Hz egg laying conditions with an average egg deposit of 12.77 ± 0.4 eggs per individual in comparison to 9.53 ± 0.22 in the no tone condition ($\chi^2(2, N = 120) = 68.2$, p < 0.001; figure 3).

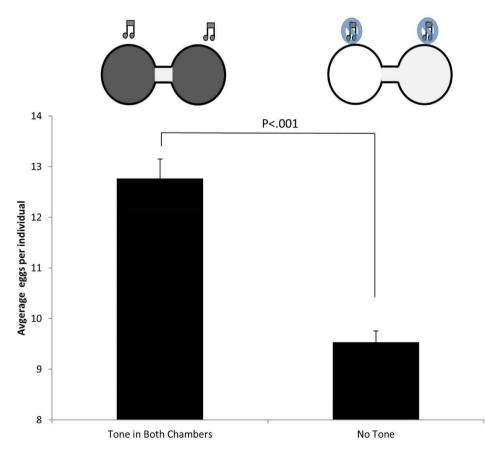


Figure 3. D. melanogaster laid the greatest number of eggs when tone was presented to both chambers compared to no tone (p < 0.001). Data are presented across all level of substrate.

Discussion and conclusions

Results from this study indicate *D. melanogaster* prefer to lay eggs under tone. This was demonstrated both through the increased egg laying on the side of the tone in the agar condition and the heightened egg laying during the sucrose tone condition. Further support for tone preference comes from increased eggs under the tone when sucrose was on the opposite side. They viewed tone in this instance as more advantageous than food. Therefore *D. melanogaster* seem to find laying eggs under tone beneficial.

D. melanogaster may associate 250 Hz sine tones with other D. melanogaster, though this is speculative. Their presence may indicate resources, protection or possibly competition. Since young female D. melanogaster were collected it's possible that there was a positive association due to their youth. Younger D. melanogaster seek olfactory cues from experienced females since it is assumed experienced D. melanogaster have found success. They also may benefit from having D. melanogaster in the general area as larvae's gut bacteria aids emerging larvae (Venu et al., 2014). Older females may avidly avoid the tone since they already have egg laying experience and can avoid a potential threatening male (Wertheim et al., 2002).

Since egg laying decisions are not impoverished by age (Wu *et al.*, 2015) future directions could explore how heavily young *D. melanogaster* utilize auditory social cues for egg laying in comparison to older females. Furthermore, females' responses to courtship songs could be explored. Pulse tones are typically male mating sounds and may have separate associations from the tone used in this study. Reduced egg laying time would also be a future research interest. Reducing the egg laying time may show how *D. melanogaster* determine the most advantageous positions to first lay their eggs.

Given the increasing ease of examining genetics in *D. melanogaster*, further research could be directed toward discovering the underlying genes responsible for tone preference. Furthermore, it is not known if these differences would be found in all *Drosophila*, or if they are exclusive to *D. melanogaster*. Further research should investigate other species of *Drosophila*.

Acknowledgements

The authors would like to thank The Keating Crawford Foundation for their generous financial support. The authors are indebted to Claudia Ko and Lisa Applegate for their assistance.

References

- ABED-VIEILLARD D., CORTOT J., EVERAERTS C., FERVEUR J. F., 2014.- Choice alters *Drosophila* oviposition site preference on menthol.- *Biology Open*, 3 (1): 22-28.
- ALLEMAND R., BOULÉTREAU-MERLE J., 1989.- Correlated responses in lines of *Drosophila melanogaster* selected for different oviposition behaviors.- *Experientia*, 45 (11-12): 1147-1150.

- AMREIN H., THORNE N., 2005.- Gustatory perception and behavior in *Drosophila melanogaster.- Current Biology*, 15 (17): R673-R684.
- Aso Y., SITARAMAN D., ICHINOSE T., KAUN K. R., VOGT K., BELLIART-GUÉRIN G., PLACIAS P. Y., ROBIE A. A., YAMAGA-TA N., SCHNAITMANN C., ROWELL W. J., JOHNSTON R. M., NGO T. T., CHEN N., KORFF W., NITABACH M. N., HEBERLEIN U., PREAT T., BRANSON K. M., TANIMOTO H., RUBIN G. M., 2014.- Mushroom body output neurons encode valence and guide memory-based action selection in *Drosophila.- eLife*, 3: e04580.
- AZANCHI R., KAUN K. R., HEBERLEIN U., 2013.- Competing dopamine neurons drive oviposition choice for ethanol in Drosophila.- Proceedings of the National Academy of Sciences of the United States of America, 110 (52): 21153-21158.
- BATTESTI M., MORENO C., JOLY D., MERY F., 2012.- Spread of social information and dynamics of social transmission within *Drosophila* groups.- *Current Biology*, 22 (4): 309-313.
- BELLEN H. J., TONG C., TSUDA H., 2010.- 100 years of *Drosophila* research and its impact on vertebrate neuroscience: a history lesson for the future.- *Nature Reviews. Neuroscience*, 11(7): 514-522.
- BOEKHOFF-FALK G., 2005.- Hearing in *Drosophila*: development of Johnston's organ and emerging parallels to vertebrate ear development.- *Developmental Dynamics*, 232 (3): 550-558.
- CARD G., DICKINSON M. H., 2008.- Visually mediated motor planning in the escape response of *Drosophila*.- *Current Biology*, 18 (17): 1300-1307.
- CHEN S., LEE A. Y., BOWENS N. M., HUBER R., KRAVITZ E. A., 2002.- Fighting fruit flies: a model system for the study of aggression.- Proceedings of the National Academy of Sciences of the United States of America, 99 (8): 5664-5668.
- CHYB S., DAHANUKAR A., WICKENS A., CARLSON J. R., 2003.-Drosophila Gr5a encodes a taste receptor tuned to trehalose.-Proceedings of the National Academy of Sciences of the United States of America, 100 (Supplement 2): 14526-14530.
- D'ELIA B., DECKER A., DISNEY A., KO C., KEENAN J. P., 2015.-Drosophila melanogaster tone interval and substrate discrimination employing classical conditioning.- The Journal of Psychology & Behavioral Science, 3 (2): 36-44.
- DAHANUKAR A., FOSTER K., VAN DER GOES VAN NATERS W. M., CARLSON J. R., 2001.- A Gr receptor is required for response to the sugar trehalose in taste neurons of Drosophila.- Nature Neuroscience, 4 (12): 1182-1186.
- DICKSON B. J., 2008.- Wired for sex: the neurobiology of Drosophila mating decisions.- Science, 322 (5903): 904-909.
- DWECK H. K. M., EBRAHIM S. A. M., KROMANN S., BOWN D., HILLBUR Y., SACHSE S., HANSSON B. S., STENSMYR M. C., 2013.- Olfactory preference for egg laying on citrus substrates in *Drosophila.- Current Biology*, 23 (24): 2472-2480.
- EBERL D. F., BOEKHOFF-FALK G., 2007.- Development of Johnston's organ in *Drosophila.- The International Journal of Developmental Biology*, 51 (6-7): 679-687.
- EISSES K. T., 1997.- The influence of 2-propanol and acetone on oviposition rate and oviposition site preference for acetic acid and ethanol of *Drosophila melanogaster.- Behavior Genetics*, 27 (3): 171-180.
- EVANS A. T., 1916.- Some observations on the breeding habits of the common house-fly (*Musca domestica* Linnaeus).-*Journal of Economic Entomology*, 9 (3): 354-362.
- EWING A. W., 1964.- The influence of wing area on the courtship behaviour of *Drosophila melanogaster.- Animal Behaviour*, 12 (2-3): 316-320.
- FABRE C. C., HEDWIG B., CONDUIT G., LAWRENCE P. A., GOODWIN S. F., CASAL J., 2012.- Substrate-borne vibratory communication during courtship in *Drosophila melano*gaster.-Current biology, 22 (22): 2180-2185.

- HAMMOND S., O'SHEA M., 2007.- Escape flight initiation in the fly.- Journal of Comparative Physiology. A, Neuroethology, Sensory, Neural, and Behavioral Physiology, 193 (4): 471-476.
- HERBERHOLZ J., MARQUART G. D., 2012.- Decision making and behavioral choice during predator avoidance.- *Frontiers in Neuroscience*, 6: 125.
- JAENIKE J., 1983.- Induction of host preference in *Drosophila* melanogaster.- Oecologia, 58 (3): 320-325.
- JOSEPH R. M., DEVINENI A. V., KING I. F. G., HEBERLEIN U., 2009.- Oviposition preference for and positional avoidance of acetic acid provide a model for competing behavioral drives in *Drosophila.- Proceedings of the National Academy* of Sciences of the United States of America, 106 (27): 11352-11357.
- KACSOH B. Z., LYNCH Z. R., MORTIMER N. T., SCHLENKE T. A., 2013.- Fruit flies medicate offspring after seeing parasites.- *Science*, 339 (6122): 947-950.
- KAMIKOUCHI A., 2013.- Auditory neuroscience in fruit flies.-Neuroscience Research, 76 (3): 113-118.
- KANNAN N. N., REVEENDRAN R., HARI DASS S., MANJUNATHA T., SHARMA V. K., 2012.- Temperature can entrain egg laying rhythm of *Drosophila* but may not be a stronger zeitgeber than light.- *Journal of Insect Physiology*, 58 (2): 245-255.
- KASUYA J., ISHIMOTO H., KITAMOTO T., 2009.- Neuronal mechanisms of learning and memory revealed by spatial and temporal suppression of neurotransmission using shibire, a temperature-sensitive dynamin mutant gene in *Drosophila melanogaster.- Frontiers in Molecular Neuroscience*, 2:11.
- LEFÈVRE T., DE ROODE J. C., KACSOH B. Z., SCHLENKE T. A., 2012.- Defence strategies against a parasitoid wasp in *Drosophila*: fight or flight?- *Biology Letters*, 8 (2): 230-233.
- LUTZ F. E., 1914.- Biological notes concerning *Drosophila* ampelophila.- Journal of the New York Entomological Society, 22 (2): 134-138.
- MAIMON G., STRAW A. D., DICKINSON M. H., 2008.- A simple vision-based algorithm for decision making in flying *Drosophila.- Current Biology*, 18 (6): 464-470.
- MAZZONI V., ANFORA G., VIRANT-DOBERLET M., 2013.- Substrate vibrations during courtship in three *Drosophila* species.- *PLoS ONE*, 8 (11): e80708.
- MILLER P. M., SALTZ J. B., COCHRANE V. A., MARCINKOWSKI C. M., MOBIN R., TURNER T. L., 2011.- Natural variation in decision-making behavior in *Drosophila melanogaster.*-*PLoS ONE*, 6 (1): e16436.
- MORLEY E. L., JONSSON T., ROBERT D., 2018.- Auditory sensitivity, spatial dynamics, and amplitude of courtship song in *Drosophila melanogaster.- Journal of the Acoustical Society* of America, 144 (2): 734-739.
- MORLEY E. L., STEINMANN T., CASAS J., ROBERT D., 2012.-Directional cues in *Drosophila melanogaster* audition: structure of acoustic flow and inter-antennal velocity differences.- *The Journal of Experimental Biology*, 215(14): 2405-2413.
- MURTHY M., 2010.- Unraveling the auditory system of Drosophila.- Current Opinion in Neurobiology, 20 (3): 281-287.
- OFSTAD T. A., ZUKER C. S., REISER M. B., 2011.- Visual place learning in *Drosophila melanogaster.- Nature*, 474 (7350): 204-207.
- RICHMOND R. C., GERKING J. L., 1979.- Oviposition site preference in *Drosophila.- Behavior Genetics*, 9 (3): 233-241.
- SARIN S., DUKAS R., 2009.- Social learning about egg-laying substrates in fruitflies.- *Proceedings of the Royal Society B. Biological Sciences*, 276 (1677): 4323-4328.

- SATRALKAR M. K., KHARE P. V., KENY V. L., CHHAKCHHUAK V., KASTURE M. S., SHIVAGAJE A. J., IYYER S. B., JOSHI D. S., 2007.- Effect of light intensity on the oviposition rhythm of the altitudinal strains of *Drosophila ananassae.- Chronobiology International*, 24 (1): 21-30.
- SCHWARTZ N. U., ZHONG L., BELLEMER A., TRACEY W. D., 2012.- Egg laying decisions in *Drosophila* are consistent with foraging costs of larval progeny.- *PLoS ONE*, 7 (5): e37910.
- SCOTT K., BRADY R., CRAVCHIK A., MOROZOV P., RZHETSKY A., ZUKER C., AXEL R., 2001.- A chemosensory gene family encoding candidate gustatory and olfactory receptors in *Drosophila.- Cell*, 104 (5): 661-673.
- SHIRANGI T. R., STERN D. L., TRUMAN J. W., 2013.- Motor control of *Drosophila* courtship song.- *Cell Reports*, 5 (3): 678-686.
- SLONE J., DANIELS J., AMREIN H., 2007.- Sugar receptors in *Drosophila.- Current Biology*, 17 (20): 1809-1816.
- SPRADLING A. C., 1993.- Developmental genetics of oogenesis, pp. 1-70. In: *The development of* Drosophila melanogaster (BATE M., MARTINEZ ARIAS A., Eds).- Cold Spring Harbor Laboratory Press, New York, USA.
- TAKAMURA T., FUYAMA Y., 1980.- Behavior genetics of choice of oviposition sites in *Drosophila melanogaster*. I. Genetic variability and analysis of behavior.- *Behavior Genetics*, 10 (1): 105-120.
- VAN DELDEN W., KAMPING A., 1990.- Genetic variation for oviposition behavior in *Drosophila melanogaster*. II. Oviposition preferences and differential survival.- *Behavior Genetics*, 20 (5): 661-673.
- VENU I., DURISKO Z., XU J., DUKAS R., 2014.- Social attraction mediated by fruit flies' microbiome.- *The Journal of Experimental Biology*, 217 (8): 1346-1352.
- VILLELLA A., HALL J. C., 2008.- Neurogenetics of courtship and mating in *Drosophila.- Advances in Genetics*, 62: 67-184.
- VON SCHILCHER F., 1976.- The role of auditory stimuli in the courtship of *Drosophila melanogaster.- Animal Behaviour*, 24 (1): 18-26.
- WERTHEIM B., DICKE M., VET L. E. M., 2002.- Behavioural plasticity in support of a benefit for aggregation pheromone use in *Drosophila melanogaster.- Entomologia Experimentalis et Applicata*, 103 (1): 61-71.
- WU C. L., FU T. F., CHOU Y. Y., YEH S. R., 2015.- A single pair of neurons modulates egg-laying decisions in *Drosophila.- PLoS ONE*, 10 (3): e0121335.
- YANG C. H., BELAWAT P., HAFEN E., JAN L. Y., JAN Y. N., 2008.- Drosophila egg-laying site selection as a system to study simple decision-making processes.- Science, 319 (5870): 1679-1683.
- ZHU E. Y., GUNTUR A. R., HE R., STERN U., YANG C. H., 2014.- Egg-laying demand induces aversion of UV light in *Drosophila* females.- *Current Biology*, 24 (23): 2797-2804.

Authors' addresses: Julian Paul KEENAN (corresponding author: keenanj@montclair.edu), Alexa DECKER, Brianna D'ELIA, Alexandra KUHL, Sydney ROSEN, Amanda DISNEY, Caroline DIAL, Maria LINIETSKY, Jonas TAYLOR-LILQUIST, Birgitta TAYLOR-LILQUIST, Erin KIM, Department of Biology and Molecular Biology, Cognitive Neuroimaging Laboratory, Montclair State University, 131 Science Hall, Montclair, NJ 07043, USA.

Received October 28, 2019. Accepted March 9, 2020.